



### Bracket 30/30





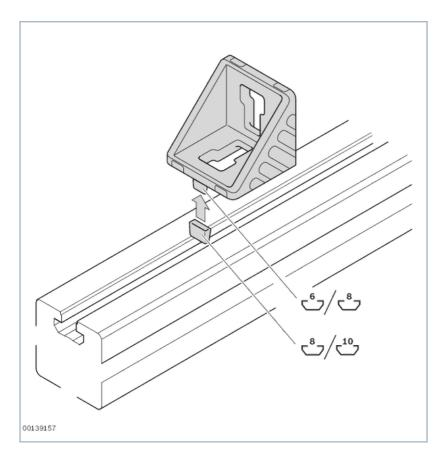


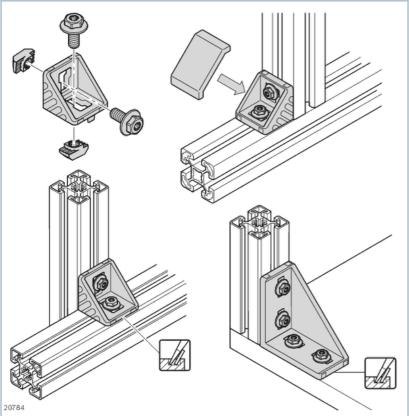


Profile finishing: not required

- Brackets with centering lugs for rapid, precise assembly with protection against turning
- Centering lugs can be easily broken off for assembly on plates or at right angles to the slot
- Version designLINE with special silver paint (RAL 9006) for an especially high-quality design
- Intermediate element for positioning brackets in the next largest slot
- Cover cap to protect from dirt, available in signal gray (RAL 7004) and black ESD (RAL 9005)

# Product description





Connection elements, selection criteria

## Technical data

	Groove	E S D	Material entry	Fmax	M <sub>max</sub>	M <sub>max</sub>
				F <sub>max</sub>		M <sub>max</sub>
				N	Nm	Nm
Bracket	8	( <u>A</u>	Bracket: Diecast aluminum, vibratory ground Fastening material: steel; galvanized	1250	25	75
	8; 10	<b>(</b>	Bracket: Diecast aluminum, vibratory ground Fastening material: steel; galvanized	1250	25	75
	10	<b>(4)</b>	Bracket: Diecast aluminum, vibratory ground Fastening material: steel; galvanized	1250	25	75
	8	<b>(4)</b>	Bracket <i>designLINE</i> : Diecast aluminum; vibratory ground, painted (RAL 9006) Fastening material: steel; galvanized	1250	25	75
	8; 10		Bracket <i>designLINE</i> : Diecast aluminum; vibratory ground, painted (RAL 9006) Fastening material: steel; galvanized	1250	25	75
	10	<b>(4)</b>	Bracket <i>designLINE</i> : Diecast aluminum; vibratory ground, painted (RAL 9006) Fastening material: steel; galvanized	1250	25	75
	8	<b>(</b>	Bracket: Diecast aluminum, vibratory ground	1250	25	75
Cover cap for bracket			PP			
		( <u>A</u>	PP			
Intermediate element for 10 mm slot	8; 10		PA; black			
Тур			Fmax	M <sub>max</sub>	Mm	nax 1
30 / 30			1250 N 25 Nm 75	Nm		-
Туре			Fmax Mmax Mmax	M <sub>max</sub>		M <sub>max</sub>

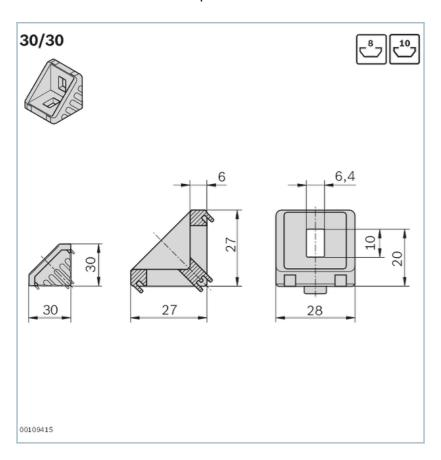
Assembly-Technology, PDF version, 2021-12-01, © Bosch Rexroth AG, subject to change. Valid edition only on the Internet. Copies of any type are not subject to change.

Technical data 4/5

30/30	1250 N	25 Nm	75 Nm	_
-------	--------	-------	-------	---

### **Dimensions**

#### Bracket 30/30 with cover cap

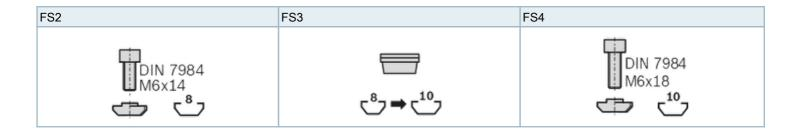


### Accessories

Recommended accessories Intermediate element for 10 mm slot Cover cap for bracket 30/30, signal gray Cover cap for bracket 30/30, black

Intermediate element for 10 mm slot

# Delivery notes



# Ordering codes

	Groove	ESD	FS	No.
Bracket 30x30 set (standard) N8/8	8		2xFS2	3842523528
Bracket 30x30 set (standard) N8/10	8; 10		1xFS2, 2xFS3, 1xFS4	3842523530
Bracket 30x30 set (standard) N10/10	10		4xFS3, 2xFS4	3842523532
Bracket 30x30 set design <i>LINE</i> , N8/8	8		2xFS2	3842551598
Bracket 30x30 set design <i>LINE</i> , N8/10	8; 10		1xFS2, 2xFS3, 1xFS4	3842551600
Bracket 30x30 set design <i>LINE</i> , N10/10	10		4xFS3, 2xFS4	3842551599
Bracket (standard) 30x30	8			3842523525
Cover cap for bracket 30/30, signal gray				3842548846
Cover cap for bracket 30/30, black				3842548847
Intermediate element for 10 mm slot	8; 10			3842523537